


Table of Contents


POWDER COATED & STAINLESS STEEL Stainless Steel Cable Railing Finishes & Patinas Horizontal Bar Railing Wentworth Aalto Tuscan Orleans Monte Carlo Endecor Designer Stainless Santa Fe Gothic Round Versatile Ribbon Twist Accessories	2-57 2-5 6-7 8-11 12-15 16-19 20-25 26-27 28-29 30-31 32-33 34-35 36-37 38-39 40-43 44-47 48-51 52-55 56-57
FORGED PANELS Rebecca Tuscany Seville Milano Bordeaux Regency	58-79 59-61 62-65 66-67 68-70 72-75 76-79
WOOD Newels & Balusters Elegante & Box Newels Handrail & Fittings Treads Starter Steps Lumber & Plywood Moulding Accessories	80-91 82-83 84-85 86-87 88 89 90 91
COMPANY & PRODUCT INFORMATION	92



Create the ideal modern aesthetic by combining stainless steel cable and rich oak. The expansive views allowed for by cable make it ideal for balconies as well as staircases.

---- Stainless Steel ----

Cable Railing









Outside to Outside Level/Balcony



HFC18.262T-S-5 (5ft) HFC18.262T-S-10 (10ft) HFC18.262T-S-15 (15ft) HFC18.262T-S-20 (20ft) HFC18.262T-S-25 (25ft)

Outside to Outside Angle/Rake



HFC18.262T-A-5 (5ft) HFC18.262T-A-10(10ft) HFC18.262T-A-15(15ft) HFC18.262T-A-20(20ft) HFC18.262T-A-25(25ft)

Outside to Inside Level/Balcony



HFC18.601T-A-5 (5ft) HFC18.601T-A-10(10ft) HFC18.601T-A-15(15ft) HFC18.601T-A-20(20ft) HFC18.601T-A-25(25ft)

Inside to Inside Level/Balcony



HFC18.300-5 (5ft) HFC18.300-10 (10ft) HFC18.300-15 (15ft) HFC18.300-20 (20ft) HFC18.300-25 (25ft)

Inside to Inside Anale/Rake



HFC18.500-10 (10ft) HFC18.500-15 (15ft) HFC18.500-20 (20ft) HFC18.500-25 (25ft)

HFC18.500-5 (5ft)

All components are made from 316 Stainless Steel for marine grade corrosion resistance.

Additional lengths and bulk cable available by special order.

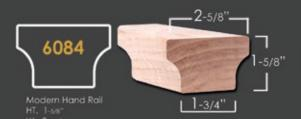
NEW UNIVERSAL BUDGET KIT (Wood or Metal Posts)

Outside to Outside Level/Balcony or Angle/Rake



HFC18.102-5 (5ft) HFC18.102-10 (10ft) HFC18.102-15 (15ft) HFC18.102-20 (20ft) HFC18.102-25 (25ft)

Modern Handrail



6084 Straight Rai



6002 Straight Rail no fittings available


Wall Mount Handrail Bracket HF17.4002 HT. 2-1/2" Base = 1-1/2" x 2" Extends 3-1/4" off wall ADJUSTABLE mounting hardware included



6002



Stainless Newel (cut to length for brackets)



HF17.1.2-T Ends: 1-3/16" Rd. HT. 47" Wt. 5.7 lbs. TUBULAR







Newel Cap



Cable Cut-off Wheel



For use with HFC18.500 kit



Finishes & Patinas



RAW IRON (RAW)
This is raw (unfinished) iron that needs to be painted or powder coated.



ASH GREY (AG)



COPPER VEIN (CV)



SATIN BLACK (STB)



SILVER VEIN (SP)



OIL RUBBED BRONZE (ORB)



OIL RUBBED COPPER (ORC)



ANTIQUE NICKEL (AN)



VINTAGE BRASS (VB)



SATIN CLEAR (SC)
This is a clear finish over RAW/unfinished iron, variations in surface color may occur.



DORADO GOLD (GD)



STAINLESS STEEL



SATIN BLACK

HFSTB5.1.1

Powder Coated Tubular Round Bar 5/8" Dia. x 8'

OIL RUBBED BRONZE HFORB5.1.1

Powder Coated Tubular Round Bar 5/8" Dia. x 8'

ASH GREY

HFAG5.1.1

Powder Coated Tubular Round Bar 5/8" Dia. x 8'


STAINLESS STEEL

HFSS5.1.1

304 Grade Stainless Steel Round Bar 5/8" Dia. x 8'



Now available exclusively from House of Forgings, powder coated and stainless steel tubular round bars. These sleek 5/8" bars are available in a convenient 8' length, ideal for installation and affordable shipping. Mix and match them with our exclusive components for a look that is completely custom and uniquely you.



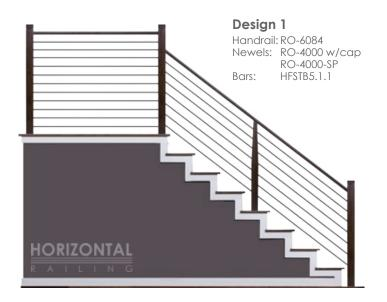


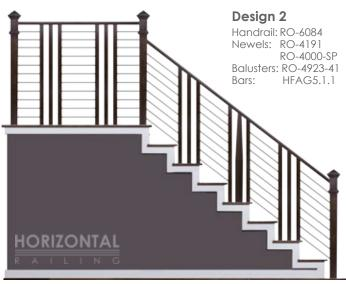


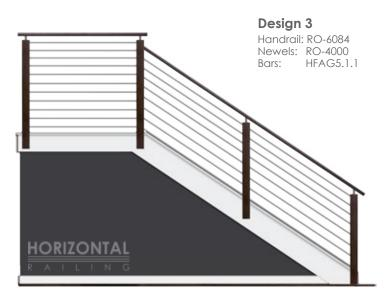


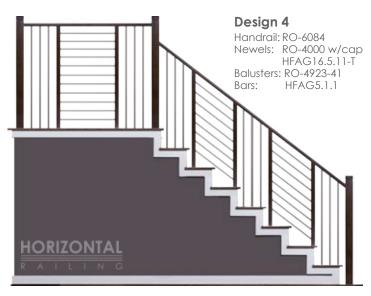
Ash Grey (shown)

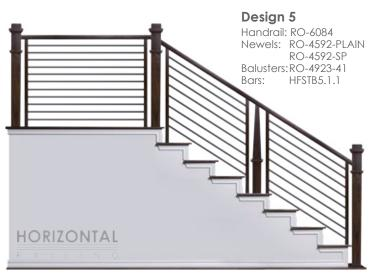
Satin Black (shown)

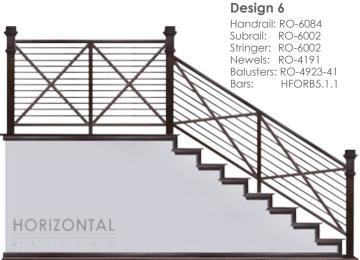












HORIZONTAL

ACCESSORIES

ROUND STAINLESS NEWEL

HF17.1.2-T Ends: 1-3/16" Rd. Height: 47" Wt. 5.7 lbs. TUBULAR

SQUARE NEWEL

HF 16.5.8 Ends : 1-3/16" Sq. Height: 48" Wt. 19 lbs. SOLID

HF 16.5.8-T Ends : 1-3/16" Sq. Height: 48" Wt. 4.8 lbs. TUBULAR

ROUND NEWE

HF 16.5.11 Ends : 1-3/16" Rd. Height: 48" Wt. 19 lbs. SOLID

HF 16.5.11-T Ends : 1-3/16" Rd. Height: 48" Wt. 5.7 lbs. TUBULAR

BALUSTER



(Newels or bars can be cut to length for

handrail brackets)

THEREE

Wall Mount Handrail Bracket



Base = 1-1/2" x 2" Extends 3-1/4" off wall **ADJUSTABLE**

Newel Mount Handrail Bracket



HF17.4001 HT. 1-3/4" Base = 1-1/2" sq. ADJUSTABLE





SQUARE CAP-4000 3-1/4" Square 3/4" x 1" dowel



4000

4000-SP

4923-41



HF 16.8.1

Ends: 5/8" Rd. Height: 44" Wt. 2 lbs.

TUBULAR

All box newels come with both square and

4191



Stabilizer newe are pre drilled 1/2" x 2-1/8" (7/16" x 3" dov included)

4191-SP



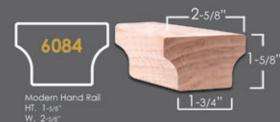
4592-PLAIN

SOLID



are pre drilled 1/2" x 2-1/8" (7/16" x 3" dowel included)

4592-SP



6084 Straight Rail no fittings available



6002 Straight Rail no fittings available











Satin Black (shown)




Oil Rubbed Bronze (shown)

NEW

WENTWORTH

ROUND HAND FORGED SQUARE RUSTIC HAMMERED





Finishes & Patinas







SATIN BLACK

OIL RUBBED

SATIN CLEAR

ACCESSORIES

Round level base shoes	HF16.3.35
Round angled base shoes	HF16.3.36
Square level base shoes	HF16.3.38
Square angled base shoes	HF16.3.39

HF16.3.33 Round newel mounting kit HF16.3.31 Square newel mounting kit

Photos: J. Photos: N.

Photos: C. Photos: G.

Photos: U. Photos: T.

For photos and full accessory details see pages 56-57

















Ash Grey (shown)

AALTO

SQUARE



Finishes & Patinas











(STB)

(SP)

(CV)

SATIN BLACK SILVER VEIN COPPER VEIN ASH GREY DORADO GOLD (GD) (AG)

	NEWELS	HF16.5.8	HF16.5.8-T	BALUSTERS	HF16.2.1	HF16.2.1-T	HF16.2.1-50	HF16.1.30	HF16.1.30-T	HF16.1.31	HF16.1.31-T	HF16.1.32	HF16.1.32-T	HF16.6.1	HF16.6.2	HF16.6.3	HF16.6.4	HF16.6.5	HF16.6.7	HF16.6.8	HF16.6.9	HF9.4.1	HF9.4.2	HF9.4.3	HF9.4.4	HF9.4.11	HF9.4.22	HF9.4.33	HF9.4.44
STB																												•	•
SP										•																			
CV					200	808		•		•		•																	
AG									•		•																		
GD						•								•		*			•		0.0								

ACCESSORIES

Level base shoes Level base collars Angled base shoes Newel mounting kit

HF16.3.1, HF16.3.19 HF16.3.4, HF16.3.5, HF16.3.2, HF16.3.30

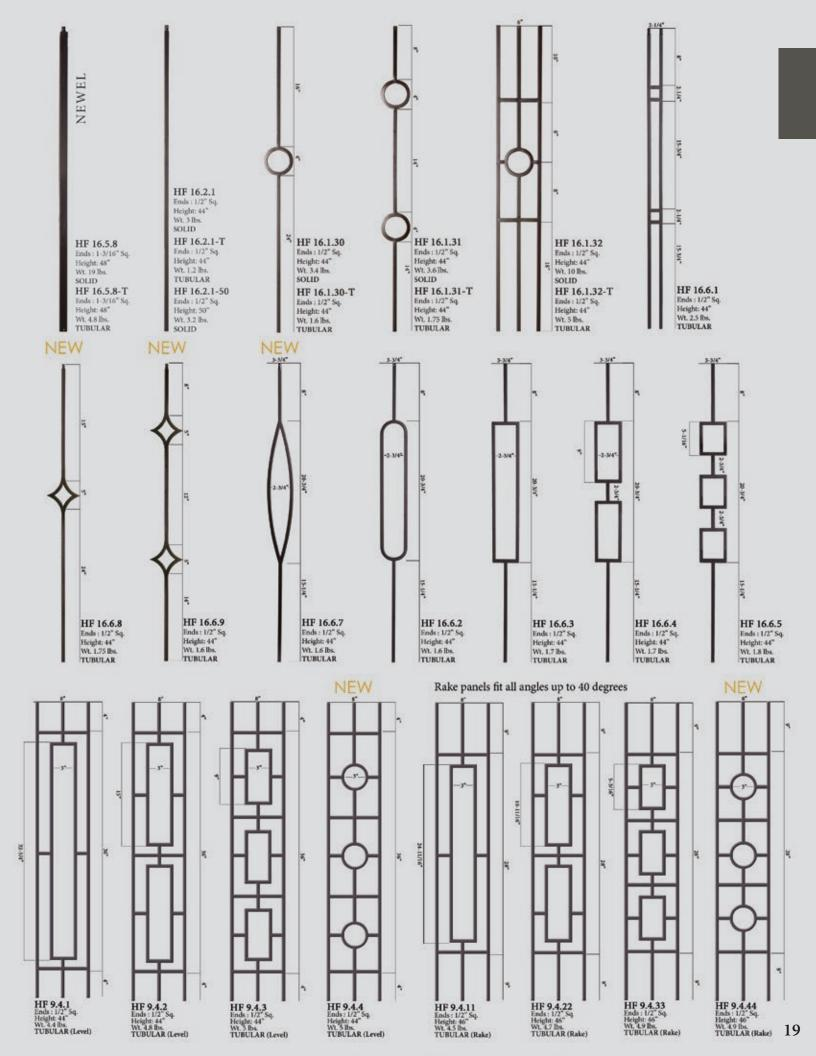
HF16.2.3


Photos: A. A. Photos: D. H. Photos: E. G. Photos: T.

For photos and full accessory details see pages 56-57



















Oil Rubbed Bronze (shown)

TUSCAN



Finishes & Patinas













RAW IRON (RAW)

SATIN BLACK (STB)

COPPER VEIN (CV)

OIL RUBBED BRONZE (ORB)

(SC)

VINTAGE BRASS (VB)

	NEWELS	HF1.1.22	HF1.1.8	HF1.1.9	HF1.1.16	HF1.1.20	HF1.1.21	BALUSTERS	HF2.9.21	HF2.1.5	HF2.1.6	HF2.1.7	HF2.1.9	HF2.1.8	HF2.1.11	HF2.6.8	HF2.6.9	HF2.6.7	HF2.10.2	HF2.10.4	HF2.10.3	HF2.11.40	HF2.11.41
RAW													٠					•			٠		
STB		•		٠						٠	٠	٠	٠		•			•		٠	٠	٠	**
CV						9				- 5			1										
ORB		•			•					•			•				•	93		•	•		
SC		•																					
VB						•			•														

ACCESSORIES

Level base shoes Level base collars Angled base shoes Adjustable level base shoes Adjustable angled base shoes Newel mounting kit HF16.3.26 HF16.3.40, HF16.3.43 HF16.3.27 HF16.3.44, HF16.3.46 HF16.3.45, HF16.3.47 HF16.3.33 Photos: J. Photos: K. O. Photos: N. Photos: R. Photos: S. Photos: U.

Height: 47-1/4"

Height: 44"

Wt. 2.5 lbs.

Height: 47-1/4"

Wt. 18 lbs.

For photos and full accessory details see pages 56-57





Height: 44"

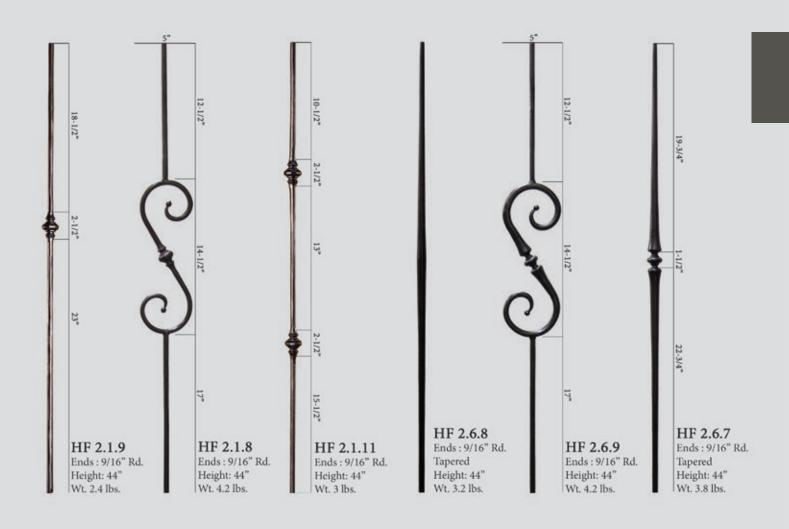
Wt. 4.2 lbs.

Height: 44"

Wt. 3 lbs.

Height: 47-1/4"

Wt. 18 lbs.





TUSCAN SQUARE HAND HAMMERED



Finishes & Patinas













RAW IRON (RAW)

(STB)

SATIN BLACK COPPER VEIN (CV)

OIL RUBBED BRONZE (ORB)

SATIN CLEAR (SC)

VINTAGE BRASS (VB)

	NEWELS	HF1.1.10	HF1.1.11	HF1.1.14	HF1.1.14-T	HF1.1.15	HF1.1.15-T	BALUSTERS	HF2.9.12	HF2.9.11	HF2.9.13	HF2.9.3	HF2.9.4	HF2.9.8	HF2.9.5	HF2.9.6	HF2.1.2	HF2.1.1	HF2.9.20	HF2.9.20-T	HF2.9.28	HF2.9.28-T	HF2.9.27	HF2.9.26	HF2.9.26-T	HF2.9.29	HF2.9.36	HF2.9.37
RAW		٠	٠			•			٠	٠	٠	٠		٠	٠	٠			٠		٠		٠	٠		21 11 12		
STB		•				7.00			•	•		*								*		*						
CV																												
ORB			٠							•	٠					٠												
SC																			٠									
VB																												

ACCESSORIES

Level base shoes Level base collars Angled base shoes Adjustable level base shoes Adjustable angled base shoes Newel mounting kit

HF16.3.25 HF16.3.41, HF16.3.42 HF16.3.28 HF16.3.44, HF16.3.46 HF16.3.45, HF16.3.47 HF16.3.31

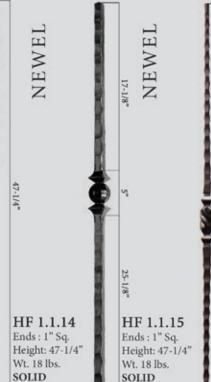
Photos: C. Photos: D. H. Photos: G. Photos: R. Photos: S. Photos: T.

Wt. 3.8 lbs.

For photos and full accessory details see pages 56-57








HF 1.1.14-T

Ends: 1" Sq.

Wt. 2.30 lbs.

TUBULAR

Height: 47-1/4"



TUBULAR




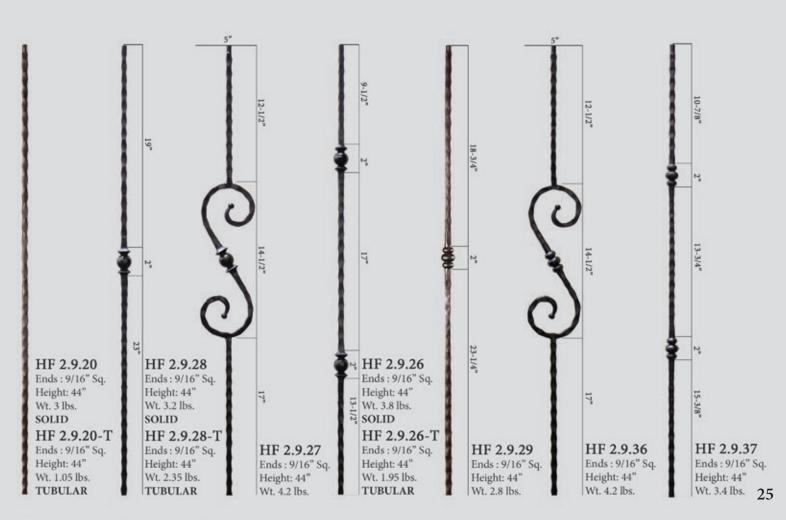
Height: 44"

Wt. 5 lbs.

Height: 44"

Wt. 5.5 lbs.

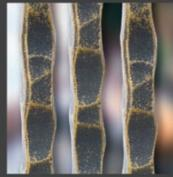






exclusive designs are available with single or double elements and finished in Oil Rubbed Bronze and Vintage Brass patinas.





Vintage Brass (shown)

Oil Rubbed Bronze (shown)

ORLEANS |

) | F11

Finishes & Patinas










RAW IRON (RAW)

OIL RUBBED BRONZE (ORB)


VINTAGE BRASS (VB)



ACCESSORIES

Level base shoes Level base collars Angled base shoes Adjustable level base shoes Adjustable angled base shoes Newel mounting kit HF16.3.25 HF16.3.41, HF16.3.42 HF16.3.28 HF16.3.44, HF16.3.46 HF16.3.45, HF16.3.47 HF16.3.31 Photos: C. Photos: D. H. Photos: G. Photos: R. Photos: S. Photos: T.





the grandest estates. The intricately cast components are highlighted by the Oil Rubbed Bronze patina.



Oil Rubbed Bronze (shown)

MONTE CARLO | Finishes & Patinas







SATIN BLACK (STB)

OIL RUBBED BRONZE (ORB)



ACCESSORIES

Level base shoes HF16.3.50 Angled base shoes HF16.3.51 HF16.3.14 Newel mounting kit

Photos: I. Photos: M. Photos: U.

For photos and full accessory details see pages 56-57





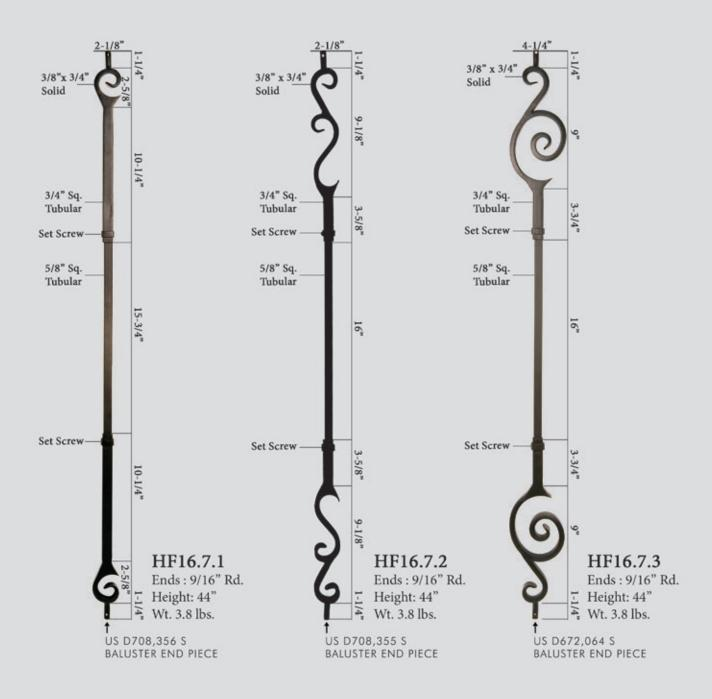
A House of Forgings exclusive, the Endecor® balustrade system has been featured by some of the top homebuilders in the nation. For the discerning client who wants to stand apart, these balusters are truly unique in form and function.

Satin Black (shown)





Finishes & Patinas SQUARE SATIN BLACK (STB) SATIN BLACK (STB) OIL RUBBED BRASS (VB) VINTAGE BRASS (VB)





DESIGNER TUBULAR


Finishes & Patinas





SATIN BLACK (STB)

OIL RUBBED BRONZE (ORB)




ACCESSORIES

Level base shoes Angled base shoes HF16.3.35, HF16.3.38 HF16.3.36, HF16.3.39

Photos: J. C. Photos: N. G.





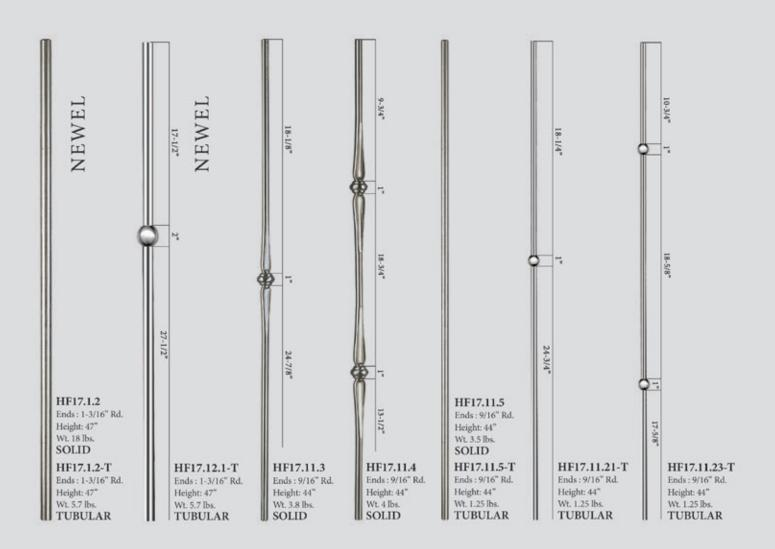
Stainless steel is a mainstay in the modern and contemporary home decor market. The simple, honest lines of this profile is the perfect compliment to your urban dwelling. Now, offered in a more affordable tubular style for the budget savy buyer.



STAINLESS STEEL







ACCESSORIES

Level base collar HF17.11.22 Photos: L. Newel mounting kit HF17.2.3 Photos: V.

For photos and full accessory details see pages 56-57





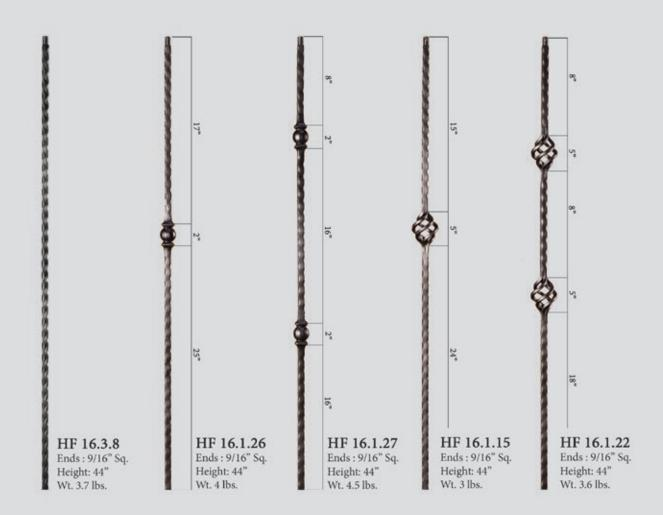
SANTA FE

SQUARE EDGE HAMMERED



Finishes & Patinas





ACCESSORIES

Level base shoes HF16.3.3

Angled base shoes HF16.3.17

Adjustable level base shoes HF16.3.44, HF16.3.46

Adjustable angled base shoes HF16.3.45, HF16.3.47

For photos and full accessory details see pages 56-57



Photos: A.

Photos: E.

Photos: R.

Photos: S.



GOTHIC

SQUARE FACE HAMMERED



Finishes & Patinas

(STB)



(RAW)

RAW IRON SATIN BLACK COPPER VEIN



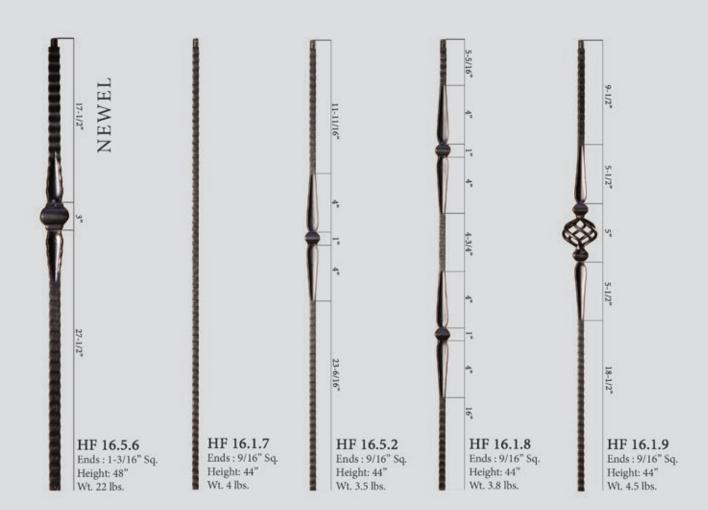
(CV)





OIL RUBBED BRONZE (ORB)

OIL RUBBED COPPER (ORC)



ACCESSORIES


Level base shoes Level base collars Angled base shoes Adjustable level base shoes Adjustable angled base shoes Newel mounting kit

HF16.3.3, HF16.3.20, HF16.3.25 HF16.3.41, HF16.3.42 HF16.3.17, HF16.3.28 HF16.3.44, HF16.3.46 HF16.3.45, HF16.3.47 HF16.2.3

Photos: A. A. C. Photos: D. H. Photos: E. G. Photos: R. Photos: S. Photos: T.


For photos and full accessory details see pages 56-57













Dorado Gold (shown)



Ash Grey/Satin Black (shown)

ROUND ROUND SMOOTH

Finishes & Patinas











RAW IRON (RAW)

SATIN BLACK COPPER VEIN (STB)

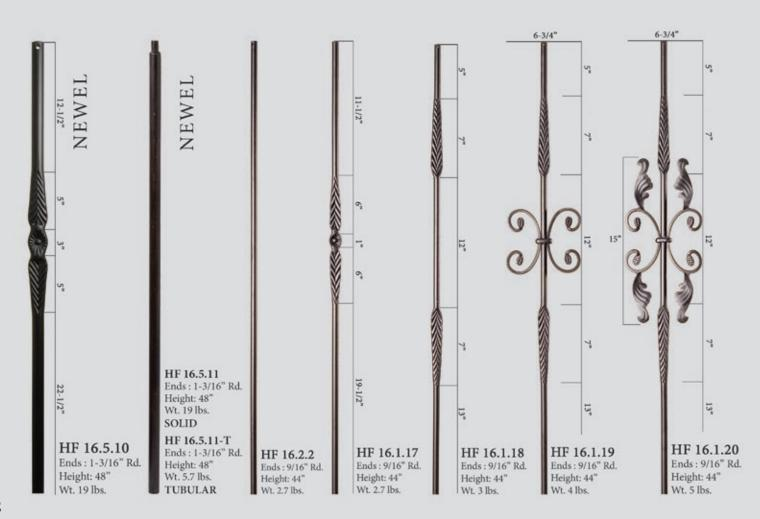
(CV)

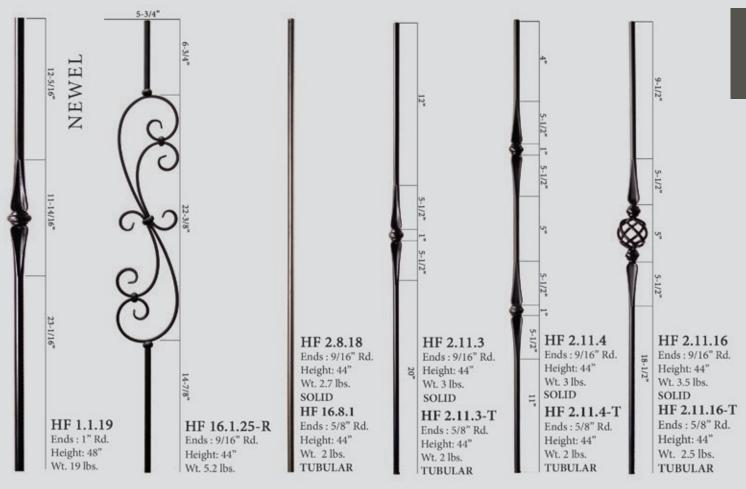
OIL RUBBED BRONZE (ORB)

(AG)

ASH GREY DORADO GOLD (GD)

	NEWELS	HF16.5.10	HF16.5.11	HF16.5.11-T	HF1.1.19	BALUSTERS	HF16.2.2	HF16.1.17	HF16.1.18	HF16.1.19	HF16.1.20	HF16.1.25-R	HF2.11.3	HF2.11.3-T	HF2.11.4	HF2.11.4-T	HF2.11.16	HF2.11.16-T	HF2.8.18	HF16.8.1	HF16.8.12	HF16.8.13	HF16.8.14
RAW					•							•	•	•	•	•	•	•	•				
STB					•		•		•	•	•	•	•		•		•	•		•			
CV		•					•	•	•	•	•	•											
ORB														30%	3.95	3.53	•	•	•				
AG				•										•		•				٠	•	•	
GD																							•








TUBULAR

TUBULAR

TUBULAR



The endless baluster combinations in this series offers a match for your individual taste and style. These balusters compliment our Scroll, Twist and Ribbon series.













VERSATILE |

SQUARE



Finishes & Patinas

















(RAW)

(STB)

(SP)

RAW IRON SATIN BLACK SILVER VEIN COPPER VEIN (CV)

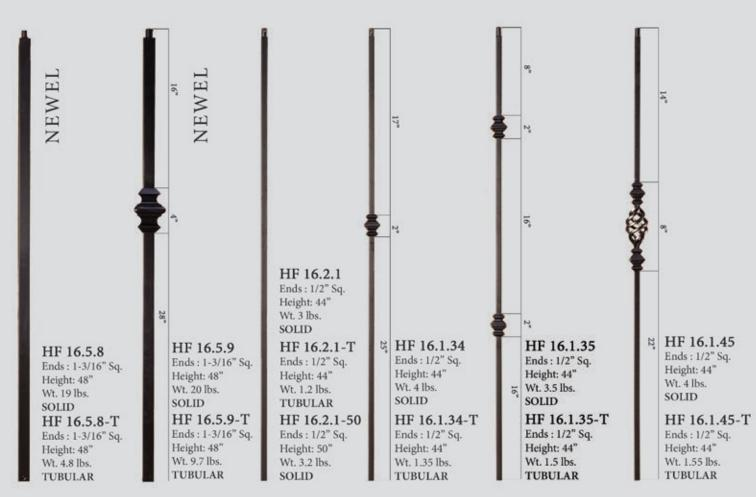
OIL RUBBED (ORB)

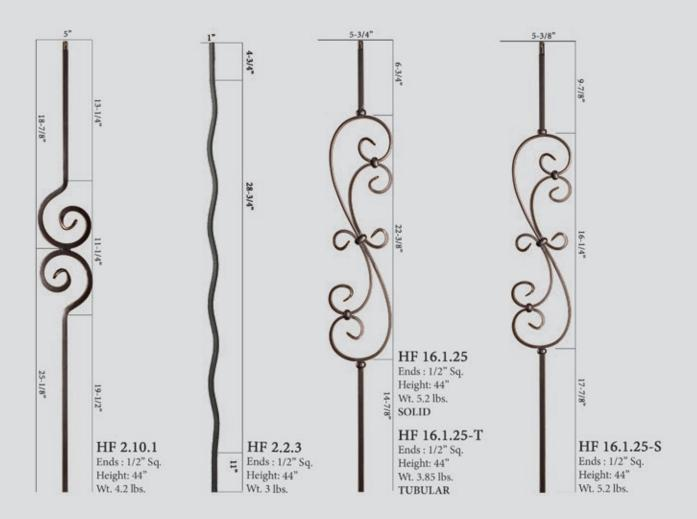
OIL RUBBED COPPER (ORC)

NICKEL (AN)

ASH GREY

	NEWELS	HF16.5.8	HF16.5.8-T	HF16.5.9	HF16.5.9-T	BALUSTERS	HF16.2.1	HF16.2.1-T	HF16.2.1-50	HF16.1.34	HF16.1.34-T	HF16.1.35	HF16.1.35-T	HF16.1.45	HF16.1.45-T	HF2.10.1	HF2.2.3	HF16.1.25	HF16.1.25-T	HF16.1.25-S
RAW		٠		•			٠	٠		•	•	٠	٠				٠	•		
STB												•								
AG													*						•	
SP												•	•	•						
CV								٠							٠		.,			
ORB							٠													
ORC					-			٠										٠		
AN																				





ACCESSORIES

Level base shoes
Level base collars

Angled base shoes
Adjustable level base shoes
Adjustable angled base shoes
Versatile style knuckle
Newel mounting kit

HF16.3.1, HF1
HF16.3.4, HF1
HF16.3.2, HF1
HF16.3.45, HF1
HF16.5.1
HF16.5.3

HF16.3.1, HF16.3.19,HF16.3.29 HF16.3.4, HF16.3.5, HF16.3.2, HF16.3.30 HF16.3.44, HF16.3.46 HF16.3.45, HF16.3.47 HF16.5.1 HF16.2.3

Photos: A. A. C. Photos: D. H. Photos: E. G. Photos: R. Photos: S. Photos: F. Photos: T.

For photos and full accessory details see pages 56-57





nicely by the Oil Rubbed Bronze patina as well as the Copper Vein finish.









RIBBON

Finishes & Patinas











RAW IRON (RAW)

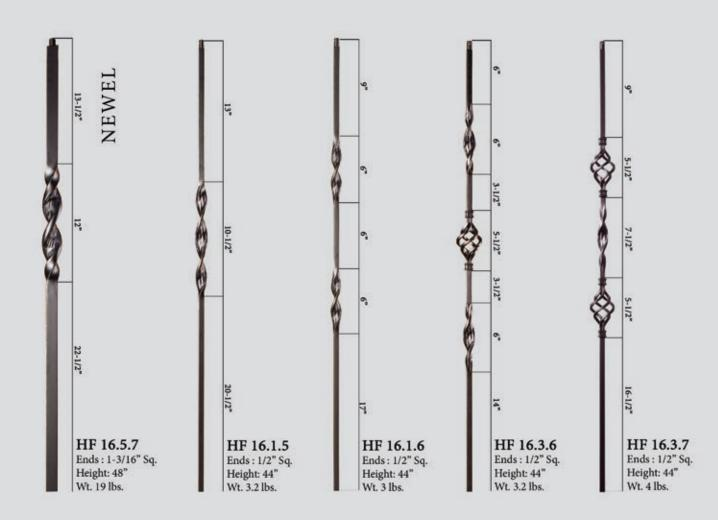
SATIN BLACK (STB)

COPPER VEIN

OIL RUBBED BRONZE (ORB)

COPPER (ORC)

	NEWELS	HF16.5.7	BALUSTERS	HF16.1.5	HF16.1.6	HF16.3.6	HF16.3.7	HF16.1.10	HF16.1.11
RAW	1	•			•				
STB		٠		•	•		•	•	•
CV		•				•		•	
ORB		•		•	•	•	•	٠	•
ORC		•			•		•	•	•






ACCESSORIES

Level base shoes Level base collars Angled base shoes Adjustable level base shoes Adjustable angled base shoes Versatile style knuckle Newel mounting kit HF16.3.1, HF16.3.19,HF16.3.29 HF16.3.4, HF16.3.5, HF16.3.2, HF16.3.30 HF16.3.44, HF16.3.46 HF16.3.45, HF16.3.47 HF16.5.1 HF16.2.3 Photos: A. A. C. Photos: D. H. Photos: E. G. Photos: R. Photos: S. Photos: F. Photos: T.

For photos and full accessory details see pages 56-57














Oil Rubbed Bronze (shown)

TWIST |

Finishes & Patinas

















SATIN BLACK SILVER VEIN

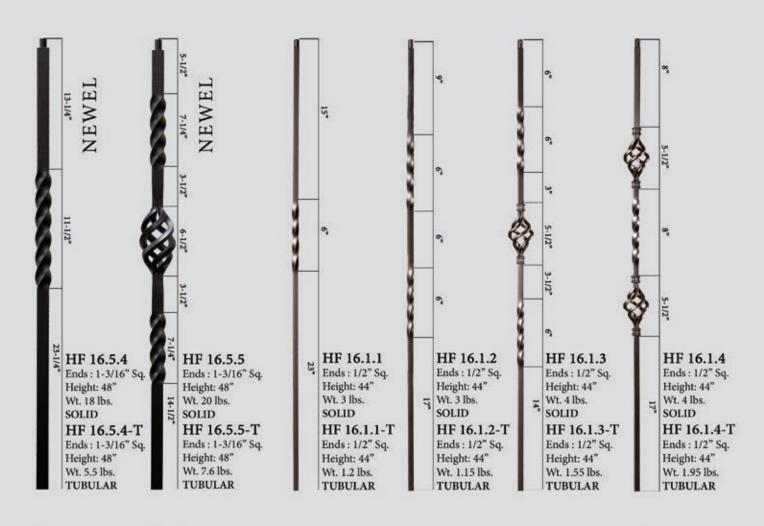
COPPER VEIN

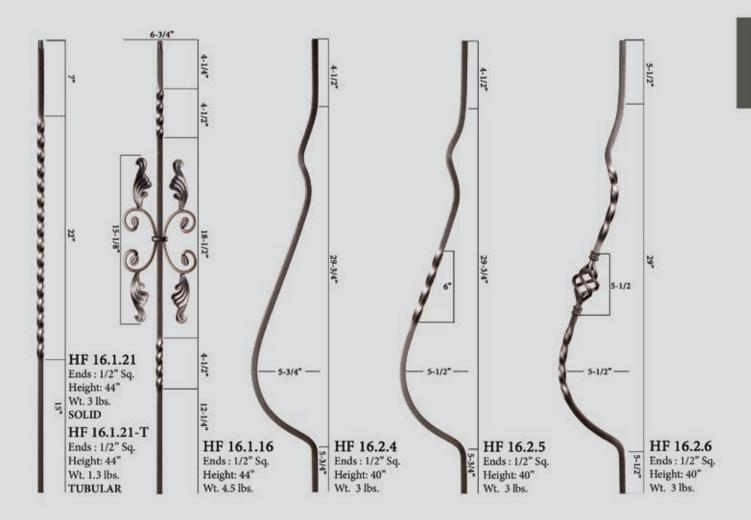
(ORB)

(ORC)

NICKEL (AG) (AN)

	NEWELS	HF16.5.4	HF16.5.4-T	HF16.5.5	HF16.5.5-T	BALUSTERS	HF16.1.1	HF16.1.1-T	HF16.1.2	HF16.1.2-T	HF16.1.3	HF16.1.3-T	HF16.1.4	HF16.1.4-T	HF16.1.21	HF16.1.21-T	HF16.1.16	HF16.2.4	HF16.2.5	HF16.2.6	HF16.1.41
RAW		•		•					•					•	•	•		•	•		
STB		•		٠					•	•	٠	9.00	•	•		•	•:	•		>.•	(·
AG			•		•							•				•					
SP		•		•			•	•	•	•		•	•	•	•	•	•				
CV				•																	
ORB		•		•						•	•	•	•	•	•	•					
ORC		•		•							3		•	•		•					
AN		•		٠			•		•		•				•		•				







ACCESSORIES

Level base shoes Level base collars Angled base shoes Adjustable level base shoes Adjustable angled base shoes Versatile style knuckle Newel mounting kit

HF16.3.1, HF16.3.19, HF16.3.29 HF16.3.4, HF16.3.5, HF16.3.2, HF16.3.30 HF16.3.44, HF16.3.46 HF16.3.45, HF16.3.47 HF16.5.1 HF16.2.3

Photos: A. A. C. Photos: D. H. Photos: E. G. Photos: R. Photos: S. Photos: F. Photos: T.

For photos and full accessory details see pages 56-57

ACCESSORY SPECIFICATIONS

Photo	Part #	Description	RAW	STB	AG	SP	CV	ORB	ORC	AN	VB	sc	GD
		aluster Accessories	-	•					-				
A.	HF16.3.1	Level base shoe, fits 1/2" square balusters,1-5/16" square base, aluminum			_					•			
A.	HF16.3.19	Level base shoe with set screw, fits 1/2" square balusters,1-5/16" square base, aluminum											
E.	HF16.3.2	Angled base shoe with set screw, fits 1/2" square balusters, 1-5/16" base, aluminum											
В.	HF16.3.21	Level base shoe with screw mount, fits 1/2" square balusters, 1-9/16" square base, aluminum											
F.	HF16.5.1	Versatile style knuckle with set screw, fits 1/2" square balusters,1-7/16" square, aluminum											
C.	HF16.3.29	Oil Rubbed Bronze, level base shoe with set screw, fits 1/2" square balusters, 1-1/4" square base, cast iron											
G.	HF16.3.30	Oil Rubbed Bronze, angled base shoe with set screw, fits 1/2" square balusters, 1-1/4" base, cast iron											
D.	HF16.3.4	Level base collar, fits 1/2" square balusters, 2" square base, aluminum											
H.	HF16.3.5	Level base collar, fits 1/2" square balusters, 1-15/16" round base, aluminum, (ORB - cast iron)							•	_			
	9/16" Square E	aluster Accesessories											
A.	HF16.3.3	Level base shoe, fits 9/16" square balusters, 1-5/16" square base, aluminum		•					•				Т
A.	HF16.3.20	Level base shoe with set screw, fits 9/16" square balusters, 1-5/16" square base, aluminum											
E.	HF16.3.17	Angled base shoe with set screw, fits 9/16" square balusters, 1-5/16" base, aluminum											
C.	HF16.3.25	Level base shoe with set screw, fits 9/16" Tuscan square balusters, 1-1/4" square base, cast fron											
G.	HF16.3.28	Angled base shoe with set screw, fits 9/16" Tuscan square balusters,1-1/4" base, cast from											
D.	HF16.3.41	Level base collar, fits 9/16" square balusters, 2" square base, cast iron	-									-	
H.	HF16.3.42	Level base collar, fits 9/16" square balusters, 1-15/16" round base, cast iron											
	5/8" Square Bo	aluster Accessories											
C.	HF16.3.38	Level base shoe with set screw, fits 5/8" square balusters, 1-1/4" square base, cast iron		•				٠					
G.	HF16.3.39	Angled base shoe with set screw, fits 5/8" square balusters, 1-1/4" base, cast iron											
	9/16" Round B	aluster Accessories											
	HF16.3.13	Level base shoe, fits 9/16" round balusters,1-5/16" square base, aluminum											
M.	HF16.3.16	Angled base shoe with set screw, fits 9/16" round balusters,1-5/16" base, aluminum											
J.	HF16.3.26	Level base shoe with set screw, fits 9/16" round balusters, 1-1/4" square base, cast iron											
N.	HF16.3.27	Angled base shoe with set screw, fits 9/16" round balusters, 1-1/4" base, cast iron											
Κ.	HF16.3.40	Level base collar, fits 9/16" round balusters, 2" square base, cast iron											
0.	HF16.3.43	Level base collar, fits 9/16" round balusters, 1-15/16" round base, cast iron									5.00		
	HF17.11.22	Level base collar, fits 9/16" round stainless steel balusters, 1-1/2" round base, stainless steel			=								
		luster Accessories											
J.	HF16.3.35	Level base shoe with set screw, fits 5/8" round balusters.1-1/4" square base, cast iron					_			_			
N.	HF16.3.36	Angled base shoe with set screw, fits 5/8" round balusters,1-1/4" base, cast iron			1000							-	
1.	HF16.3.50	Level base shoe with set screw, fits 5/8" round balusters, 1-5/16" square base, aluminum											
M.	HF16.3.51	Angled base shoe with set screw, fits 5/8" round balusters, 1-5/16" base, aluminum		•									
500±1	Adjustable Sho	bes/Collars have a flexible insert that allows them to be used with either	•		-	_	-			_			
		d balusters ranging in size from 1/2" to 9/16". Epoxy must be used to permanently secure.											
R.	HF16.3.44	Level base shoe, fits 1/2" - 9/16" square or round balusters, 1-5/16" square base, cast iron					٠						
R.	HF16,3,46	Level base shoe, fits 1/2" - 9/16" square or round balusters, 1-1/2" square base, cast iron											
S.	HF16.3.45	Angled base shoe, fits 1/2" - 9/16" square or round balusters, 1-5/16" base, cast iron			=	-							
S.	HF16.3.47	Angled base shoe, fits 1/2" - 9/16" square or round balusters, 1-1/2" base, cast iron											
Ρ.	HF16.3.24	Level base collar, fits 1/2" - 9/16" square or round balusters, 1-11/16" square base, aluminum				_				_			
Q.	HF16.3.23	Level base collar, fits 1/2" - 9/16" square or round balusters, 1-11/16" round base, aluminum											
58.7	Newel Mounti				-								
T.	HF16.2.3	Newel mounting kit with level base shoe, fits 1-3/16" square newels, 3-1/8" square base, cast iron							•				ī.
ī.	HF16.3.31	Newel mounting kit with level base shoe, fits 1" square newels, 3-1/8" square base, cast iron									100		
U.	HF16.3.14	Newel mounting kit with level base shoe, fits 1-3/16" round newels, 3-1/8" square base, cast iron						1000		=	100000		
U.	HF16.3.33	Newel mounting kit with level base shoe, fits 1" round newels, 3-1/8" square base, cast iron											
v.	HF17.2.3	Newel mounting kit with level base color, fits 1-3/16" round stainless steel newels, 3-1/4" round base, stainless steel			HEAVES!			7		_	10000		
7.	Handrail Brack												
W.	HF.3002	Handrail bracket, 1-1/4" x 2-3/8" mounting plate, extends out 3" from wall, aluminum Also available in Brushed Chrome HFBC.3002, Polished Brass HFPB.3002		•	•	٠	٠	٠	٠			•	
Χ.	HF.3003	Handrail bracket, 2-1/16" round mounting plate, extends out 3" from walt, aluminum. Also available in Chrome HFCE3003, Brushed Chrome HFBC3003, Nickel HFNL3003		•	•		•		•		•		

ACCESSORY PROFILES



Forged Panels

House of Forgings is dedicated to providing superior products that meet the highest standards of architects, homebuilders and homeowners.

We are pleased to provide a full line of prefabricated ornamental iron components. These elegant products allow for the look and feel of a fully custom fabricated iron stair or railing system. In addition to cost savings, installation time is greatly reduced compared to traditional fabrication.

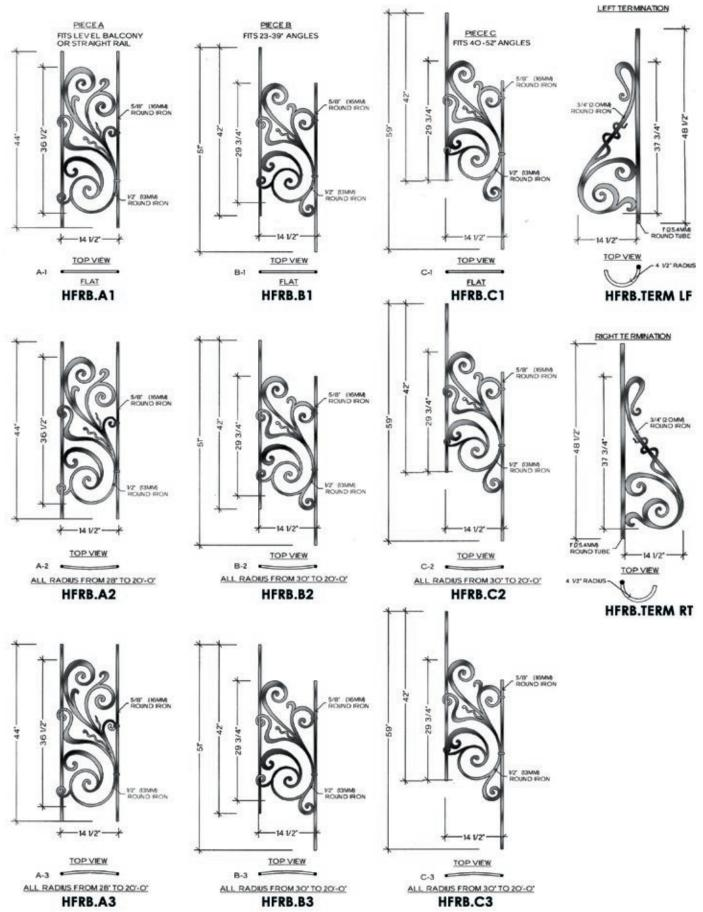
STAIR & RAILING PRODUCTS BY





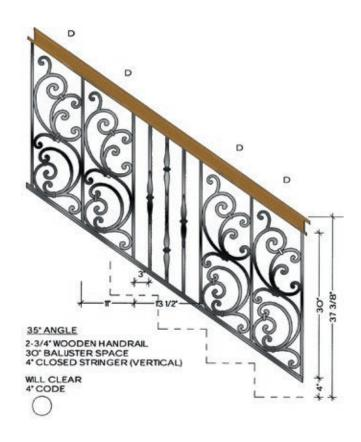


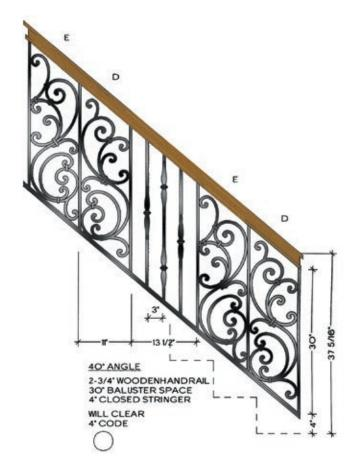
REBECCA



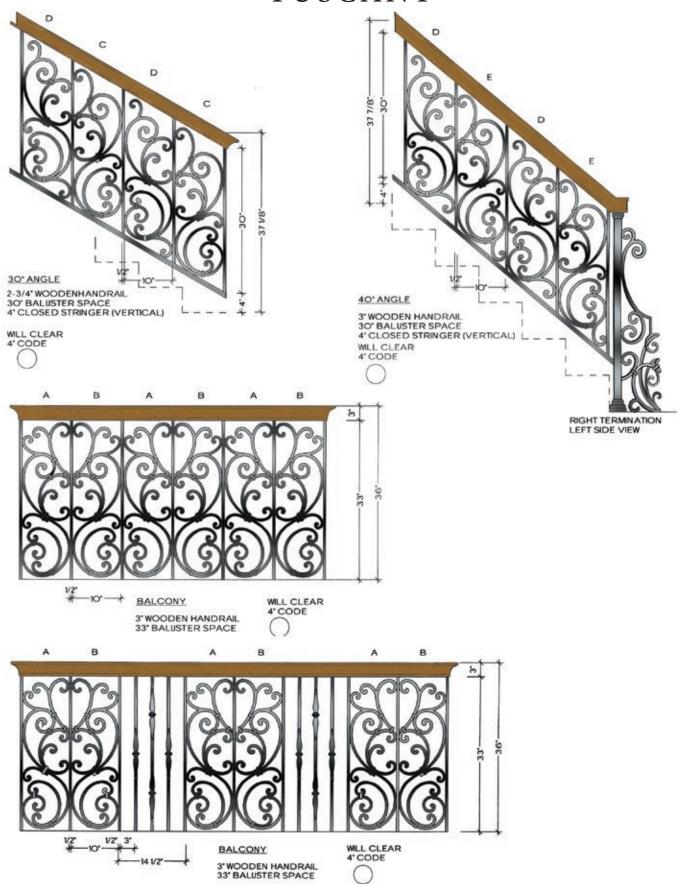
TUSCANY



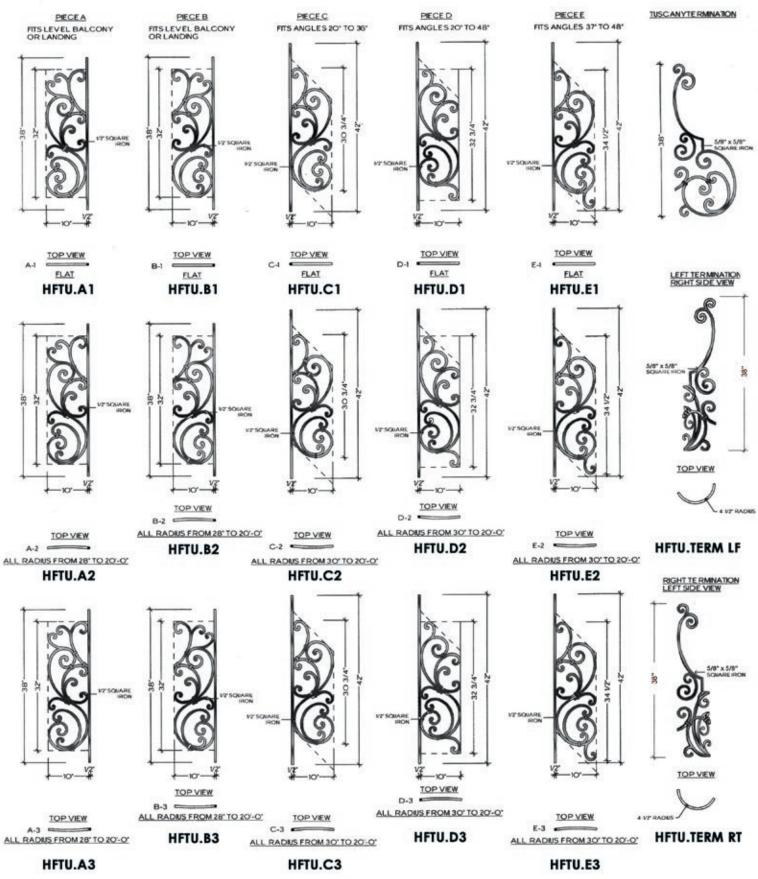




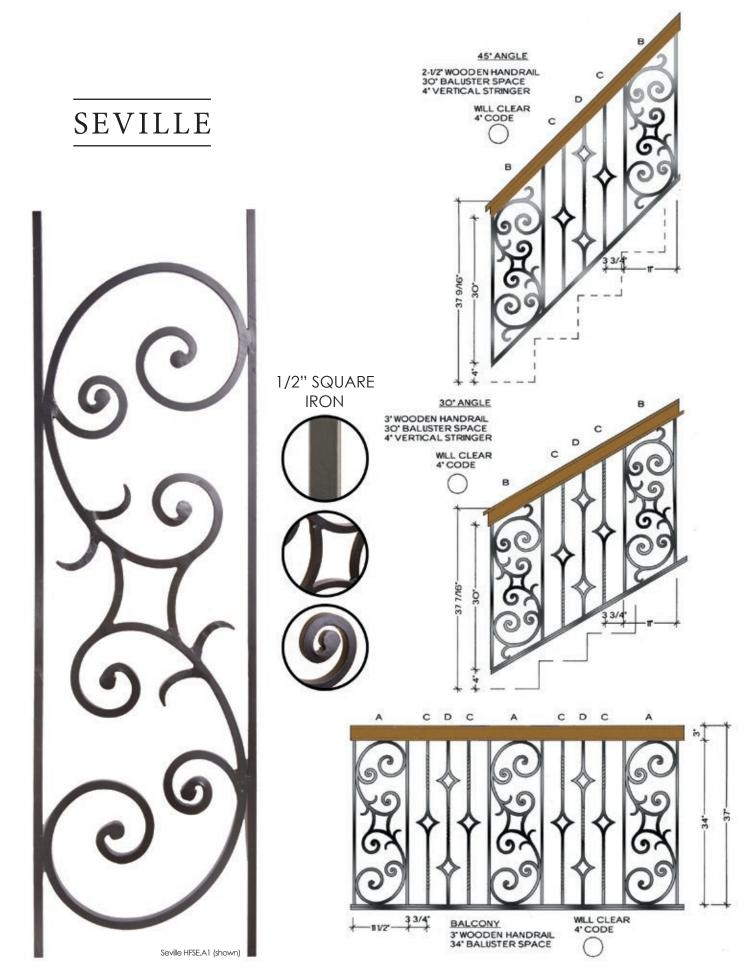
TUSCANY



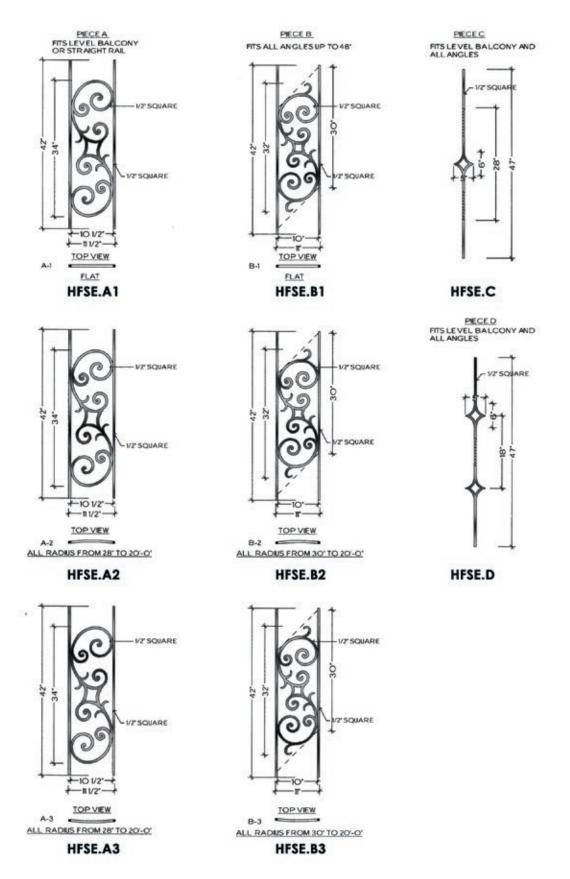
TUSCANY



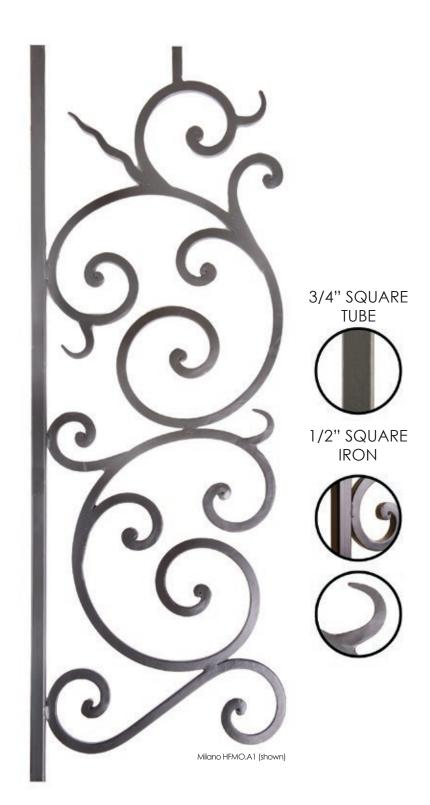


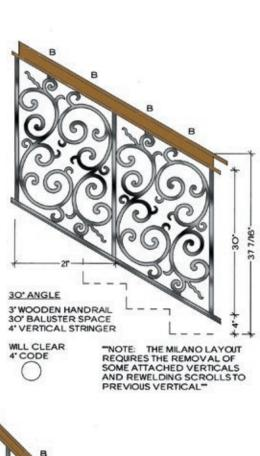


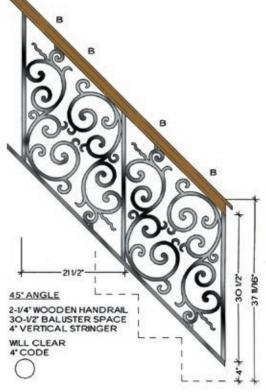
SEVILLE



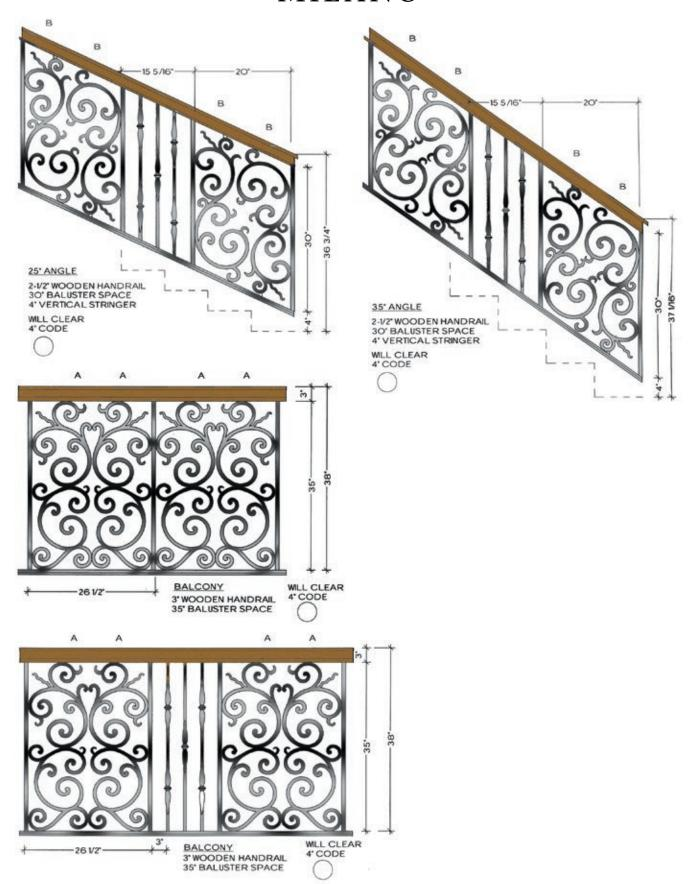
MILANO



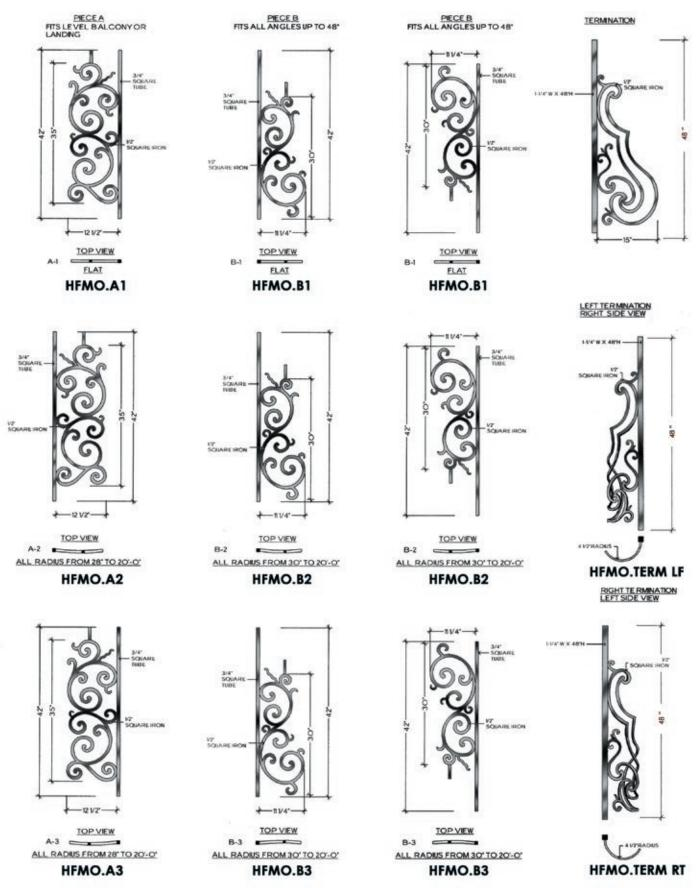




MILANO



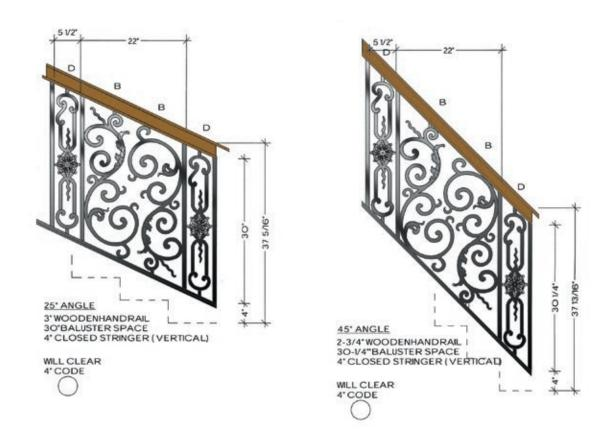
MILANO

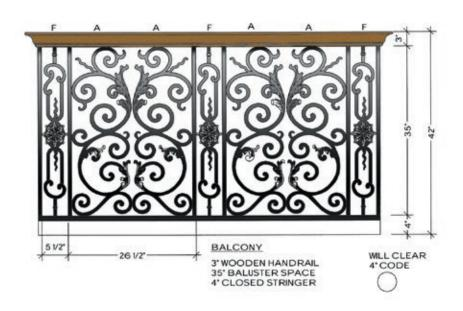


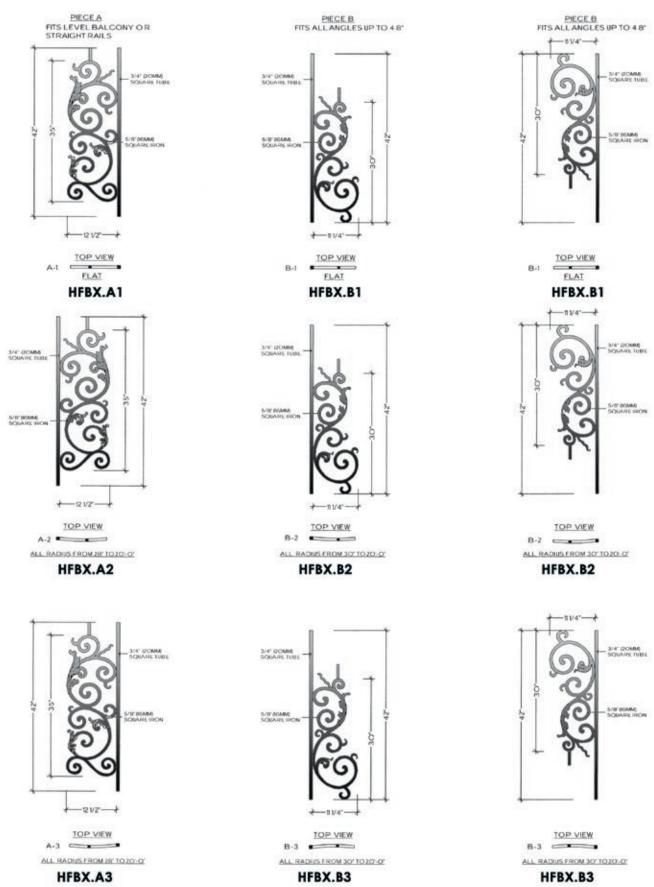


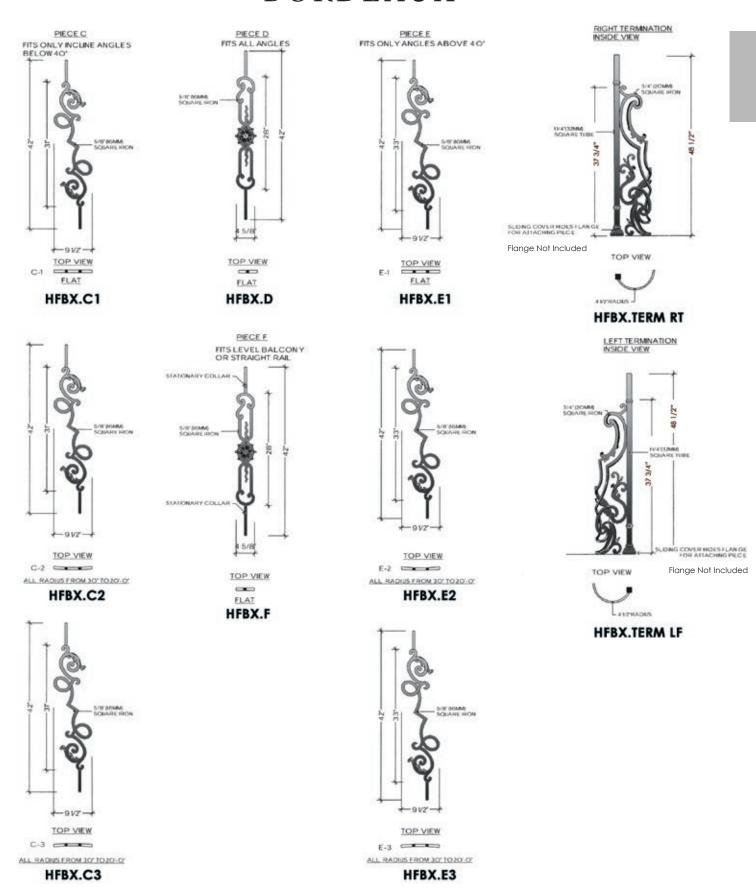


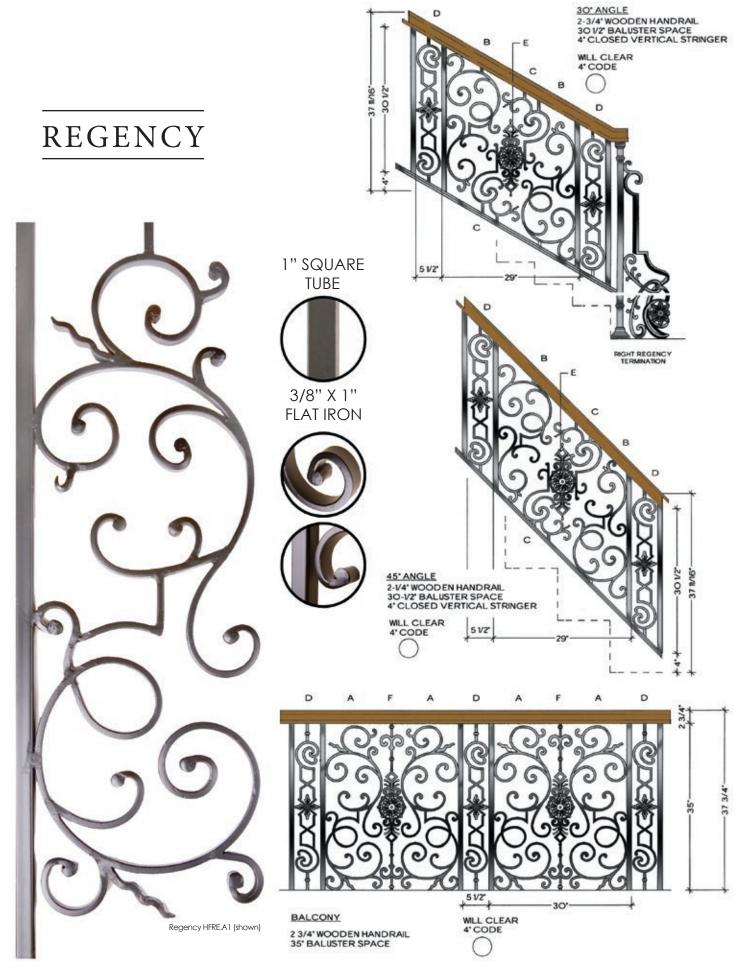
28 1/2"



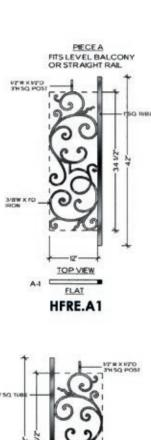


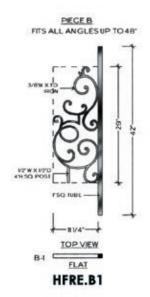


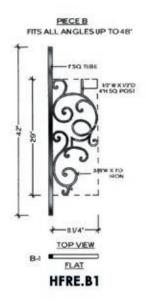




REGENCY

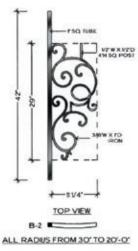




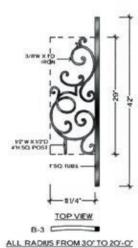




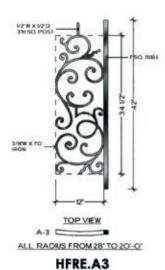


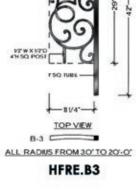


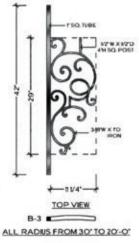
HFRE.A2



HFRE.B2

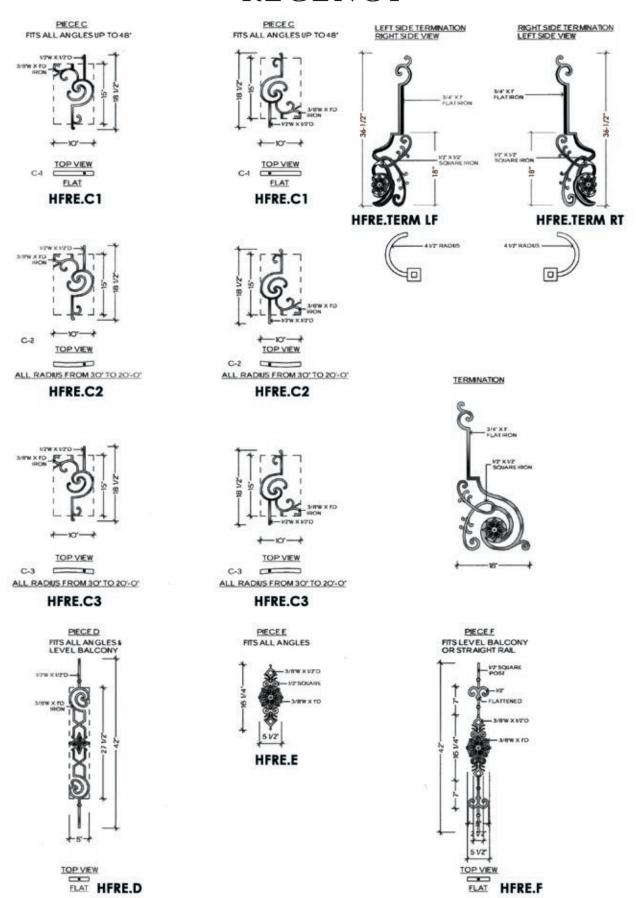






HFRE.B3

REGENCY





Wood Products


At House of Forgings
we provide much
more than just forged
iron products,we
boast an extensive
line of wood
components
as well.


From handrails to treads, we carry virtually all components necessary to create the staircase or balcony you have envisioned. All products are stocked in Red Oak or Paint Grade, ready for immediate shipping. Components are packaged and shipped with the utmost integrity ensuring that your order will arrive on time and undamaged.

STAIR & RAILING PRODUCTS BY









ELEGANTE-COLUMN



All Elegante newels and balusters stocked in Red Oak (RO)






All box newels stocked in Red Oak (RO)



HANDRAIL & FITTINGS











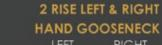


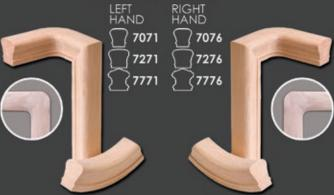














TREADS/STEPS/LUMBER/PLY

TREADS

RO-8070 60, 72, 84, 96"



CLASSIC TREADS

RO-8070-13 x Red Oak Tread 1-1/16" x 13" x 48, 60, 72, 96"

RO-8070-18 x Red Oak Tread 1-1/16" x 18" x 48, 60, 72, 84"

RO-8070-20 × 60 Red Oak Tread 1-1/16" x 20" x 60' RO-8070-20 x 72

Red Oak Tread 1-1/16" x 20" x 72

RO-8070-24 × Red Oak Tread 1-1/16" x 24" x 60", 72", 84", 96", 120"

RO-8070-48 × 48 Red Oak Tread 1-1/16" x 48" x 48"

RO-8070-60 × 60 Red Oak Tread 1-1/16" x 60" x 60"

RO-8070-48-MR RO-8070-54-MR RO-8070-60-MR

Mitered Return(MR)(Reversible)

Overall length does not include mitered return



REMODEL TREAD WITH RISER

TREAD

Red Oak Bull Nose Tread with Cove 11/16" x 10-1/2" x 42, 54, 60" Red Oak Riser 5/8" x 7-1/2" x 42, 54, 60" RISER RETRO-42 / RETRO-54 / RETRO-60

REMODEL RETURN TREAD WITH RISER

TREAD

RISER

5/8" x 7-1/2" x 48, 54, 60"

RETRO-48MR / RETRO-54MR / RETRO-60MR

BULL NOSED LANDING TREAD

8090-6 RED OAK

8090-6B RED OAK BENDING (26 pieces)



TONGUE & GROOVED BULL NOSED LANDING TREAD

RED OAK(grooved) 8090-6-G



TONGUE & GROOVED LUMBER

8095-8-T&G RED OAK (tongue & grooved)





1" BULL NOSING

8080

8080-B

-1-1/4"

Profile view



DOUBLE END STARTING STEP

8015-48 (48" throat) (72" overall) 8015-54 (54" throat) (78" overall) 8015-60 (60" throat) (84" overall) Red Oak(RO)

Comes with: 1" Thick Tread,

Cove & Quarter Round Moulding

STARTER STEP VENEER

Width: 8" Length: 120"

RO-VENEER (Red Oak)



SINGLE END STARTING STEP Diameter: 13-3/4"

8010-48 (48" throat) (60" overall) 8010-60 (60" throat) (72" overall) **8010-72** (72" throat) (84" overall) Red Oak(RO)

1" Thick Tread, 6-3/4" Tall Riser

Cove & Quarter Round Moulding



18-1/2" SPECIAL WEDGE SHAPED DOUBLE END STARTING STEP

Diameter: 12-3/4" (small end) Diameter: 18-1/2" (large end)

RO-8915-48 (48" throat) (73-1/2" overall) RO-8915-54 (54" throat) (79-1/2" overall)

(Reversable) Red Oak(RO)

6-3/4" Tall Riser

Cove & Quarter Round Moulding



FALSE END STARTING STEP

Diameter: 13-3/4" Diameter: 17-1/2" Length: 17-5/8" overall Length: 21-3/4" overall

8012 8011

Red Oak(RO)

Cove & Quarter Round Moulding

PLYWOOD

1 1 11 10 00 0	
PLY-1/4-MDF	MDF 1/4" x 4' x 8' Half Sheet 1/4" x 2' x 8'
PLY-3/4-MDF	MDF 3/4" x 4' x 8'
PLY-1/8-RO	Red Oak 1/8" x 4' x 8' Half Sheet 1/4" x 2' x 8'
PLY-1/4-RO	Red Oak 1/4" x 4" x 8" Half Sheet 1/4" x 2' x 8'
PLY-1/2-RO	Red Oak 1/2" x 4' x 8'
PLY-3/4-RO	Red Oak 3/4" x 4' x 8'
PLY-1/8-Birch	Birch 1/8" x 4" x 8"
PLY-1/4-Birch	Birch 1/4" x 4" x 8" Half Sheet 1/4" x 2' x 8"
PLY-1/2-Birch	Birch 1/2" x 4" x 8"
PLY-3/4-Birch	Birch 3/4" x 4" x 8"
PLY-3/8-Bending	Red Oak 3/8" x 4' x 8' (bending board)

RO-06	Red Oak 3/4" x 5-1/2" \$4\$ Lumber
RO-08	Red Oak 3/4" x 7-1/4" S4S Lumber
RO-08-B	Red Oak 3/4" x 7-1/4" Bending(29 pieces)
RO-12	Red Oak 3/4" x 11-1/4" \$4\$ Lumber
MDF-06	MDF 11/16" x 5-1/4"
MDF-08	MDF 11/16" x 7-1/4"
MDF-12	MDE 11/16" v 11-1/4"

WOOD MOULDING & FLEXIBLE TRIM



RO-C8	Red Oak 2-1/2" x 11/16" Colonial Casing
PG-C8	Paint Grade 2-1/2" x 11/16" Colonial Casing
FLEX-C8	Paint Grade 2-1/2" x 11/16" Colonial Casing



PG-CAP MOULD Paint Grade 1-1/8" x 3/8" Cap Mould



RO-6007	Red Oak 1-3/4" Filet
PG-6007	Paint Grade 1-3/4" Filet



RO-6050	Red Oak 1-1/4" Filet
PG-6050	Paint Grade 1-1/4" Filet



	(1/4" Offset)
Flex-PM-1-WG	Flexible Wood Grain 11/16" x 1/-1/4" RAB. Panel Mould
Flex-PM-1	Flexible Smooth 11/16" x 1/-1/4" RAB. Panel Mould
PG-PM-1	Paint Grade 11/16" x 1/-1/4" RAB. Panel Mould
RO-PM-1	Red Oak 11/16" x 1/-1/4" RAB. Panel Mould



RO-PM-2	Red Oak 11/16" x 1/-1/4" RAB, Panel Mould
PG-PM-2	Paint Grade 11/16" x 1/-1/4" RAB. Panel Mould
Flex-PM-2	Flexible Smooth 11/16" x 1/-1/4" RAB. Panel Mould
Flex-PM-2-WG	Flexible Wood Grain 11/16" x 1/-1/4" RAB. Panel Mould
	(3/4" Offset)



RO-PM-5	Red Oak 11/16" x 1-1/8" Flat Panel Mould
PG-PM-5	Paint Grade 11/16" x 1-1/8" Flat Panel Mould
Flex-PM-5	Flexible Smooth 11/16" x 1-1/8" Flat Panel Mould
Flex-PM-5-WG	Flexible Wood Grain 11/16" x 1-1/8" Flat Panel Mould



RO-8050	Red Oak 7/16" x 3/4" Base Shoe Mould
Flex-MS-127	Flexible Smooth 7/16" x 3/4" Base Shoe Mould
Flex-MS-127-WG	Flexible Wood Grain 7/16" x 3/4" Base Shoe Mould



RO-8060	Red Oak 3/4" x 3/4" Cove Mould
PG-8060	Paint Grade 3/4" x 3/4" Cove Mould
Flex-MS-92	Flexible Smooth 3/4" x 3/4" Cove Mould
Flex-MS-92-WG	Flexible Wood Grain 3/4" x 3/4" Cove Mould



RO-8065	Red Oak 1/2" x 1/2" Cove Mould
PG-8065	Paint Grade 1/2" x 1/2" Cove Mould
Flex-MS-101	Flexible Smooth 1/2" x 1/2" Cove Mould
Flex-MS-101-WG	Flexible Wood Grain 1/2" x 1/2" Cove Mould



Flex-LS-105	Flexible Smooth 3/4" x 3/4" Quarter Round Mould
Flex-LS-105-WG	Flexible Wood Grain 3/4" x 3/4" Quarter Round Mould

ACCESSORIES

WALL RAIL BRACKET

1-1/4" x 2-3/8" Mounting Plate 3" Extension From Wall



HFBC.3002 HFCV.3002 HFORB.3002 HFORC.3002 HFPB.3002 HFSC.3002 HFSP.3002 HFSTB.3002 HFAG.3002

[BRUSHED CHROME] (COPPER VEIN) (OIL RUBBED COPPER) (SILVER VEIN)

HANDRAIL BRACKET

2-1/16" Rd. Mounting Plate 3" Extension From Wall



HFBC.3003 **HFAN.3003** HFCE.3003 HFNL.3003 HFCV.3003 HFORB.3003 HFORC.3003 HFSC.3003 HFSP.3003 **HFSTB.3003** HFVB.3003 HFAG.3003

(BRUSHED CHROME) (COPPER VEIN) (OIL RUBBED BRONZE) (OIL RUBBED COPPER) (SATIN CLEAR) (VINTAGE BRASS)

WOOD GLUE & FILLER



EPOXY GUN-EPC-112



EPOXY-EPC-410



EPOXY PASTE



OAK ROSETTES



RO-7033 4"x 5-1/2" [Red Oak]



RO-7037 4"x 5-1/2" (Red Oak)



RO-7039 4"x 4" (Red Oak)

OAK PLUGS



RO-9001 (3/8") RO-9002 (1/2") RO-9003 (5/8") RO-9004 (3/4") RO-9005 (1") RO-9006 (1-1/4") RO-9007 (1-1/2')

NEWEL FASTENER



NEWEL FASTENER S-9401



Key Lock

NEWEL CAP

RAIL BOLT KIT

SQUARE CAP-4000 3-1/4" Square 3/4" x 1" dowel





RAIL BOLT DRIVER

S-9600-D



DOWEL SCREW



DRIVER

C-905-2D







Poplar





Maple

White Oak

Wood Products







All wood products are stocked in Red Oak(RO) or Prefinished White (PG) unless otherwise noted.

Prefinished White (PG)



Hickory/Pecan Clear Alder American Cherry

Walnut



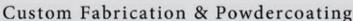


Sapele Brazilian Cherry Mahogany

Domestic and Exotic Wood Species

All wood products in non-stock species are available by special order.





We specialize in modifying our standard iron components to suit the needs of your specific project. Whether your project involves balusters to be extended, panels modified to ensure code compliance or matching one of our powdercoated finishes or patinas we can help.



Marketing Literature

We offer a wide array of marketing literature designed to support product sales: product catalogs, brochures, flyers, postcards and customized literature are available through our authorized dealer program.



Sales Displays & Product Samples

Our wide variety of sales displays will provide you with the tools to sell products. We have sizes to fit your floor space. Custom displays are also available.



Software & Design

Stair Artist stair design tool makes it easy to plan your staircase project. Our extensive library of CAD images and product photos will aid and inspire you in designing your staircase.

STAIR & RAILING PRODUCTS BY

